

Massachusetts Division of Insurance Credit Insurance For the 2018 Calendar Year

Gary D. Anderson Commissioner of Insurance

Acknowledgements

The following report was prepared by Kristen K. McLaughlin of the Health Care Access Bureau ("HCAB"), under the supervision of Kevin P. Beagan, Deputy Commissioner, HCAB. The report is primarily based on submissions from insurance companies reflecting the experience of insurers offering credit insurance in Massachusetts. Unless otherwise noted in the report, references to "credit insurance" include credit life insurance, credit disability income insurance, and credit involuntary unemployment insurance.

The Division makes all appropriate efforts to check the completeness and consistency of data reported by insurance companies and their statistical agents but relies on insurers to ensure the accuracy of all reported information.

TABLE OF CONTENTS

Title	Page
Acknowledgements	ii
Section 1: Overview of Credit Insurance	1
Section 2: Data and Reporting Requirements	4
Section 3: Credit Life Insurance	5
Section 4: Credit Disability Income Insurance	8
Section 5: Credit Involuntary Unemployment Insurance	11

Section 1: Overview of Credit Insurance

Credit insurance is a line of insurance coverage that may be offered to debtors of a lending organization for lines of credit other than a residential first mortgage (also known as "first lien on a residential property"). Depending on the coverage purchased, credit insurance may pay all of a debt or the required minimum periodic payments. Under Massachusetts law, it is illegal for a lender to require a person to buy credit insurance as a condition of obtaining a loan. Potential insureds are required, by regulation, to receive certain disclosure materials prior to any such coverage becoming effective. ³

This report describes credit insurance offered by licensed or authorized insurers and does not address non-insurance banking products, such as debt cancellation or debt suspension products, which are considered to be bank services.

Types of Credit Insurance

Credit Life Insurance

Credit life insurance is designed to pay off a specific debt in the event of the death of the insured. Unlike traditional life insurance, the beneficiary on the credit life insurance policy is the entity who offers the credit (the "creditor"), not a friend or family member of the insured. Credit life insurance in Massachusetts is governed by the following standards set forth in M.G.L. c. 175, §110:

- (1) the death benefit may not be more than \$125,000,
- (2) the insurance may not be for more than a 15-year period,
- (3) the insurance may only be for the remaining outstanding balance of a debt, and
- (4) the coverage ends when the debt is discharged.

Pursuant to M.G.L. c. 175, §117C, an insurance company's credit life losses in relation to its earned premium, called the loss ratio, must be equal to at least 50 percent. Pursuant to this statute, an insurer is required to report its credit life insurance premium and loss experience annually. Companies whose loss experience is credible but did not meet the statutorily required loss ratio are required to file revised rates which meet the 50-percent standard.

_

As authorized under Chapter 303 of the Acts of 1988, credit insurance is to be used with a "loan for personal, family or household purpose, except in the case of a loan secured by a first lien on real property" (M.G.L. c. 255, §12G); "retail installment contract" (M.G.L. c. 255B §10); "premium finance agreement" (M.G.L. c. 255C, §14A); or "retail installment sale agreement or revolving credit agreement" (M.G.L. c. 255D, §26).

² See M.G.L. c. 255, §12G; M.G.L. c. 255B, §10; M.G.L. c. 255C, §14A; and M.G.L. c. 255D, §26.

³ See 211 CMR 143.00.

Credit Disability Income Insurance

Credit disability income insurance, also known as credit accident and sickness insurance, is designed to pay a monthly amount that is never less than the minimum monthly payment required under the debt agreement. Unlike traditional disability insurance, the beneficiary is the creditor and payments are made to the creditor instead of to the covered person. Credit disability income insurance may be offered in Massachusetts only in accordance with the following standards set forth in M.G.L. c. 175, §110:

- (1) the monthly benefit is equal to the loan's minimum monthly payment,
- (2) there may be an elimination period before a benefit is paid, and
- (3) the benefit may or may not be retroactive.

Pursuant to M.G.L. c. 175, §117C, an insurance company's loss ratio for credit disability income insurance must equal at least 55 percent. An insurer is required to report its credit disability income insurance premiums and claims annually. Companies whose claims experience is credible but did not meet the statutorily required loss ratio must file revised rates which meet the 55-percent standard.

Credit Involuntary Unemployment Insurance

Credit involuntary unemployment insurance is designed to pay a monthly amount that is never less than the minimum monthly payment under the debt agreement. Unlike traditional involuntary unemployment insurance, the beneficiary is the creditor and payments are made to the creditor instead of to the covered person. Credit involuntary unemployment insurance may be offered in Massachusetts only in accordance with the following standards set forth in M.G.L. c. 175, §110:

- (1) the monthly benefit is equal to the loan's minimum monthly payment,
- (2) there may be an elimination period before a benefit is paid, and
- (3) the benefit may or may not be retroactive.

Pursuant to section M.G.L. c. 175, §117D , an insurance company's loss ratio for credit involuntary unemployment insurance must equal at least 60 percent. An insurer is required to report its credit involuntary unemployment insurance premiums and claims annually. Companies whose claims experience is credible but did not meet the statutorily required loss ratio must file revised rates which meet the 60-percent standard.

Credit Property Insurance

Credit property insurance is designed to pay the outstanding balance under a debt agreement in the event the covered property is destroyed by specific named perils, such as an accident or theft. Usually this product does not have any up-front deductible.

Although the rates used for credit property insurance must be actuarially supportable when filed with the Division, there is no statutorily required loss ratio for this product. Thus, there is no data collected on this product for this report.

Reporting by Classes of Business

The rates to be used for credit life and credit disability income insurance offered through the Motor Vehicle Dealers ("MVD") class of business for auto-related loans are set by the Division annually using the last three available years of experience. Division Bulletin 2016-15 identifies the rates applying from 2017 through 2019, based on 2013-2015 experience. For all other classes of business, insurers must submit rate filings to the Division for a specific line that comply with the statutorily defined loss ratio standards, as described above. In order to differentiate MVD credit insurance from all other credit insurance, the Division requires insurers to maintain and report the experience of these lines separately.

⁴ Pursuant to M.G.L. c.175, s. 117C (b) (C) (4) (iii), the commissioner shall triennially compute the deviated case rates for credit life and credit accident and health insurance sold through motor vehicle dealers.

Section 2: Data and Reporting Requirements

Data Requirements

In accordance with M.G.L. c. 175, §117C(b) each insurer is required to file claims experience and loss ratio data annually. The Commissioner of Insurance is required to provide a summary of the information reported by companies. When submitting information, insurers are to report claims and premium data and calculate a loss ratio in the following manner:

Incurred Claims = Total credit insurance claims paid during the experience period

adjusted for changes to the credit insurance claim reserve

Earned Premiums = Actual earned premiums

Loss Ratio = <u>Incurred claims</u>

Earned premiums

Reporting Requirements

The Division has requested that companies submitting credit insurance information report separately for credit life, credit disability income, and credit involuntary unemployment insurance. Within the credit life and credit disability income reports, the Division further has requested that information be reported separately for the MVD and non-MVD classes of business. The Division also requested that companies report data for each individual product offered within a line of coverage so that the loss ratio of each individual product may be compared to the applicable statutory loss ratio requirement.

⁵ This information was not requested for credit involuntary unemployment insurance because the Division does not set rates for any class of business within that line.

Section 3: Credit Life Insurance

Reported Experience

The following represents the experience reported by the 17 companies submitting reports for credit life insurance business in force between 2016 and 2018.

Motor Vehicle Dealer (MVD) Class of Business

		ı	1	Total
	2016	2017	2018	2016-2018
Direct Premium Earned	149,778	91,615	55,192	296,585
Direct Losses Incurred	102,139	27,097	23,683	152,919
Loss Ratio	68.19%	29.58%	42.91%	51.56%

All Other Classes of Business

				Total
	2016	2017	2018	2016-2018
Direct Premium Earned	2,043,910	1,903,290	1,700,180	5,647,380
Direct Losses Incurred	692,937	576,356	495,620	1,764,913
Loss Ratio	33.90%	30.28%	29.15%	31.25%

Motor Vehicle Dealer (MVD) Class and All Other Classes Combined

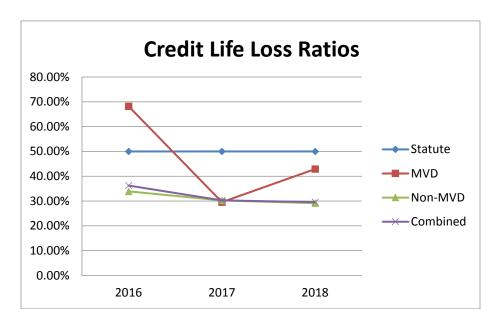
		Ī	i	Total
	2016	2017	2018	2016-2018
Direct Premium Earned	2,193,688	1,994,905	1,755,372	5,943,965
Direct Losses Incurred	795,076	603,453	519,302	1,917,831
Loss Ratio	36.24%	30.25%	29.58%	32.27%

Analysis of Data

Credit life insurance earned premiums decreased by \$239,533, or 12.01%, from 2017 to 2018. Premiums for the MVD class of business decreased by \$36,424, and premiums for other credit life insurance business decreased by \$203,110. Incurred claims decreased by \$84,151 from 2017 to 2018.

Comparison to Statutory Standards

Credit life insurance products are required to be written at the 50% loss ratio. The 2018 aggregate loss ratio was 42.91% for the MVD line of business and 29.15% for the non-MVD line of business.



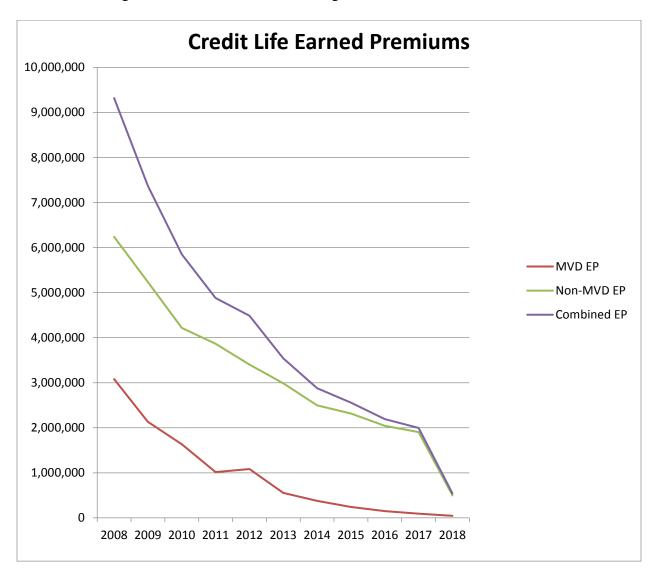
Evaluation of the Loss Ratio Results

As previously noted, the Division develops deviated rates for the MVD line of business every three years based on the most recent three-year period experience, and these time lags can affect the loss ratios of this business. The Division issued Bulletin 2016-15 on November 29, 2016 to set the credit life rates for 2017-2019.

For the non-MVD line of business, each of the company's submitted earned premium and claims information was reviewed individually to ensure credibility of the reported information. Where any company's loss ratio experience fell below the statutory requirement, companies were instructed to submit rate filings to revise rates to come into compliance with the statutory requirement.

Declining Nature of Credit Life Insurance

The following chart shows credit life insurance earned premiums by calendar year for the period from 2008 through 2018. It indicates the declining nature of credit life insurance.



It is believed that credit life policies that are issued by insurance companies are declining because they are being replaced by debt cancellation products that are offered by banking organizations. Debt cancellation products are not considered to be insurance and are not subject to the Division's oversight.

Section 4: Credit Disability Income Insurance

Reported Experience

The following represents the experience reported by the 17 companies submitting reports for credit disability income insurance business in force between 2016 and 2018:

Motor Vehicle Dealer (MVD) Class of Business

		1	•	Total
	2016	2017	2018	2016-2018
Direct Premium Earned	229,040	157,097	90,539	476,676
Direct Losses Incurred	90,087	30,658	24,789	145,533
Loss Ratio	39.33%	19.52%	27.38%	30.53%

All Other Classes of Business

			1	Total
	2016	2017	2018	2016-2018
Direct Premium Earned	3,880,461	3,634,393	3,183,767	10,698,621
Direct Losses Incurred	1,516,596	1,602,450	1,514,057	4,633,103
Loss Ratio	39.08%	44.09%	47.56%	43.31%

Motor Vehicle Dealer (MVD) Class and All Other Classes Combined

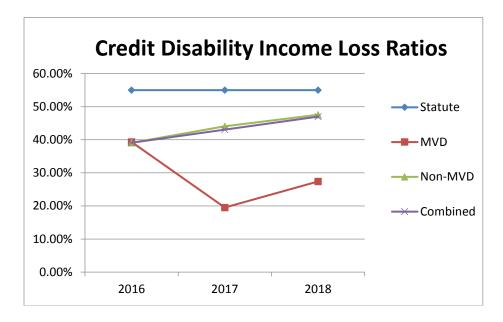
		Ī		Total
	2016	2017	2018	2016-2018
Direct Premium Earned	4,109,501	3,791,490	3,274,306	11,175,297
Direct Losses Incurred	1,606,683	1,633,108	1,538,845	4,778,636
Loss Ratio	39.10%	43.07%	47.00%	42.76%

Analysis of Data

Credit disability income insurance earned premiums declined by \$517,184, or 13.64%, from 2017 to 2018. Premiums for MVD decreased by \$66,558, and premiums for all other credit disability income insurance decreased by \$450,626. Incurred claims decreased by \$94,263, or 5.77%. Incurred claims on the MVD class of business decreased by \$5,869, while the incurred claims on the other credit disability income insurance decreased by \$88,393.

Comparison to Statutory Standards

As presented in the following graph, the reported loss ratios for credit disability income insurance in aggregate are below the statutorily required loss ratio standards. Credit disability income insurance products are required to be written at a 55% loss ratio. The 2018 aggregate loss ratio was 27.38% for the MVD line of business and 47.56% for all non-MVD lines of business. Both the MVD class of business and the non-MVD class of business are below the required level.



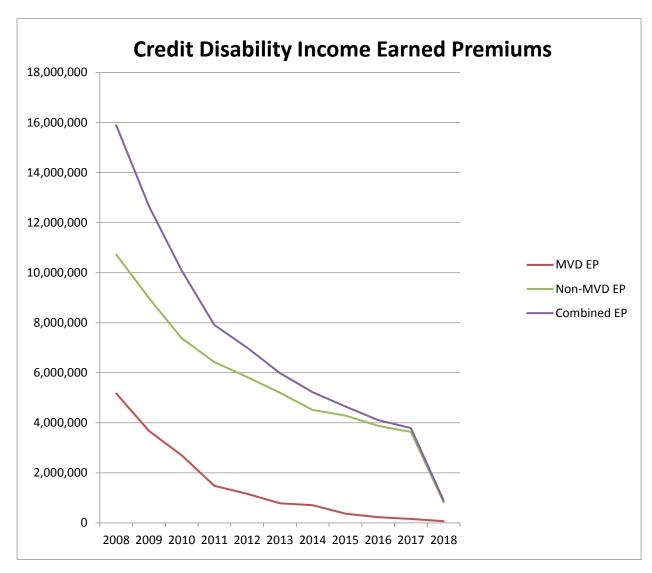
Evaluation of the Loss Ratio Results

As previously noted, the Division develops deviated rates for the MVD line of business every year based on the most recent three-year period experience, and these time lags can affect the loss ratios of this business.

For the non-MVD line of business, each of the companies' submitted earned premium and claims information was reviewed individually to ensure credibility of the reported information. Where any company's loss ratio experience fell below the statutory requirement, companies were instructed to submit rate filings to revise rates to come into compliance with the statutory requirement.

Declining Nature of Credit Disability Income Insurance

The following chart shows credit disability income earned premiums by calendar year for the period from 2008 to 2018. It indicates the declining nature of credit disability income insurance.



It is believed that credit disability income policies that are issued by insurance companies are declining because they are being replaced by debt cancellation and suspension products that are offered by banking organizations. Debt cancellation and suspension products are not considered to be insurance and are not subject to the Division's oversight.

Section 5: Credit Involuntary Unemployment Insurance

Reported Experience

The following represents the experience reported by the 6 companies submitting reports for credit involuntary unemployment insurance business in force between 2016 and 2018. Insurers do not rate or report separately for the MVD class of business and the non-MVD class of business in this line.

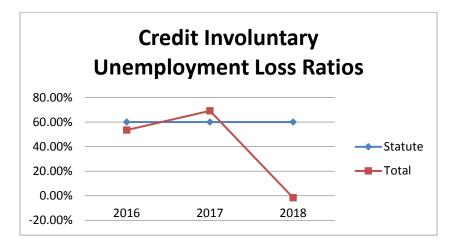
		ı	1	Total
	2016	2017	2018	2016-2018
Direct Premiums Earned	286,718	183,861	62,410	532,989
Direct Losses Incurred	153,177	127,135	-1,023	279,289
Loss Ratio	53.42%	69.15%	-1.64%	52.40%

Analysis of Data

Credit involuntary unemployment insurance earned premiums declined by \$121,451, or 66.06%, from 2017 to 2018. Incurred claims decreased by \$128,158 from 2017 to 2018. The loss ratio for credit involuntary unemployment insurance decreased from 69.15% to -1.64%.

Comparison to Statutory Standards

Credit involuntary unemployment insurance products are required to be written at the 60% loss ratio. The 2018 aggregate loss ratio was -1.64%, which was below the statutory minimum.

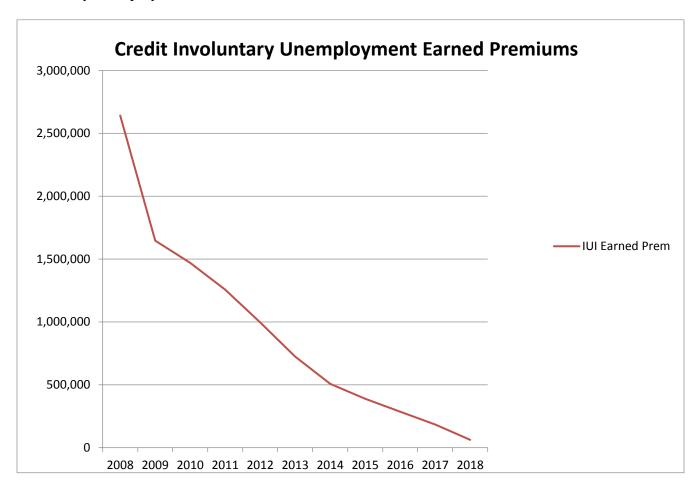


Evaluation of the Loss Ratio Results

Each of the companies submitting earned premium and claims information for credit involuntary unemployment insurance was reviewed individually to ensure credibility of the reported information. Where any company's loss ratio experience fell below the statutory requirement, companies were instructed to submit rate filings to revise rates to come into compliance with the statutory requirement.

Declining Nature of Credit Involuntary Unemployment Insurance

The following chart shows credit involuntary unemployment insurance earned premiums by calendar year for the period from 2008 to 2018. It indicates the declining nature of credit involuntary unemployment insurance.



It is believed that credit involuntary unemployment policies that are issued by insurance companies are declining because they are being replaced by debt cancellation and suspension products that are offered by banking organizations. Debt cancellation and suspension products are not considered to be insurance and are not subject to the Division's oversight.